

In Counter Deep Tray Option 550/500/141



Designed for flush built-in as per the shallow tray. Intended for indoor and covered external.

Bullet Resistant to EN1522/3 FB4

Operated manually; money carriage and countermoving cover plate lock in end positions. Slide control (beside the handle) is used to unlock.

Manufactured from steel. The FB4 Deep Tray is available in RAL 9005 Jet Black and Stainless Steel. Jet Black illustrated in image to the left

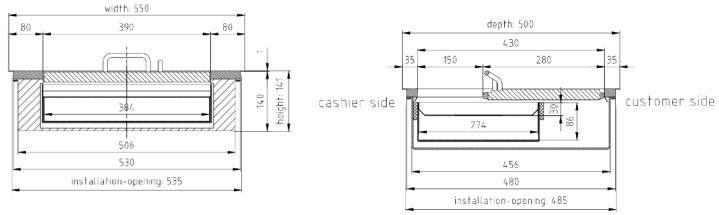
Counter cut out required 535mm x 485mm

Outer Dimensions W x H x D: 550mm x 141mm x 500mm

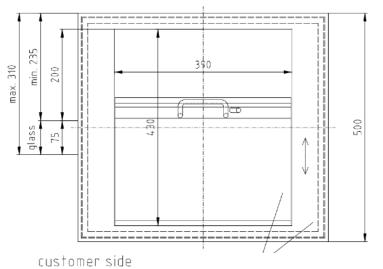
Inner Clearance W x H x D: 384mm x 86mm x 274mm Inserted plate height 30mm

Max thickness of glass/screen frame to sit on top 75mm

To avoid excessive loading of the cover frame, the transfer tray must be supported by a steel tube substructure or something similar (to be provided by the customer).



cashier side

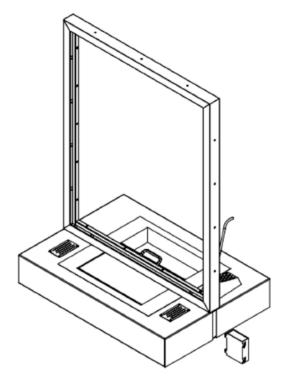


Part Numbers

550/500/141 Jet Black 9005 550/500/141 Stainless Steel



Tray Applications



These trays are used within our standard products including the SW4.

This transaction window provides a screen and counter/tray combination to EN1522/3 FB4

Protection against 0.44mm Calibre Weapon.

Mild Steel Frame. Polyester Powder Coated Standard RAL. Customers choice.

Electronic Speech Transfer c/w hearing loop.

EN1063 BR4 NS Glass.

Alternatively we can incorporate these into bespoke counter/screen combinations.

We have experience in the manufacture and supply of numerous data centre, embassies and Government Offices (UK and Foreign), reception desks.

