SW1

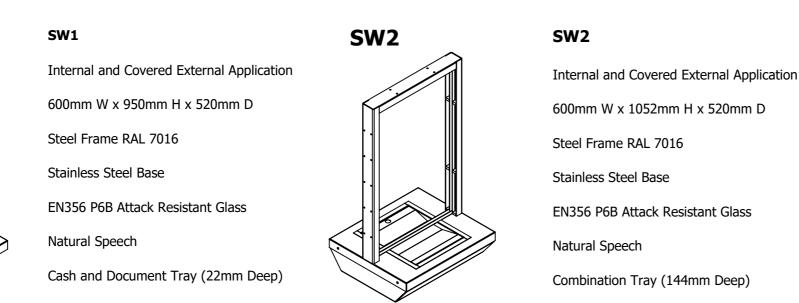
A3

Drawing

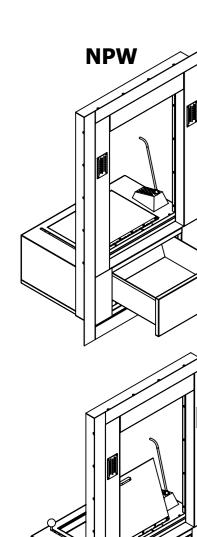
Location:

H:\Drawings\Architectural Armour\Pioneer Drawings\Miscellaneous\

С







DEBUR AND BREAK SHARP EDGES

8

NPW

Internal and External Applications

700mm W x 1180mm H x 505mm D 853mm W x 1332mm H x 505mm D With External Flange

EN1522/3 FB4 Certified Stainless Steel Frame

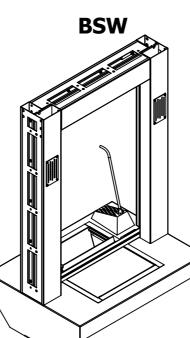
Stainless Steel Base

EN1522/3 BR4NS/SG1 Bullet Resistant Glass or EN356 P6B Attack Resistant Glass Available

Electronic Speech Transfer

7

Front Opening Drawer (Finishes Flush)



BSW

Internal and External Applications

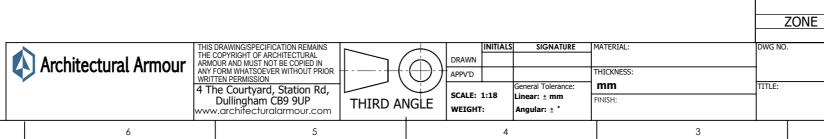
700mm W x 1100mm H x 520mm D

EN1522/3 FB4 Certified Stainless Steel Frame

EN1522/3 BR4NS/SG1 Bullet Resistant Glass or EN356 P6B Attack Resistant Glass Available

Electronic Speech Transfer

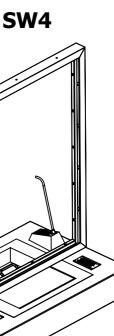
Deep Tray C/W Locking Lid (144mm Deep)





SW3

Internal and Covered External Application 600mm W x 1050mm H x 520mm D Steel Frame RAL Colour to Customers Choice EN356 P6B Attack Resistant Glass Electronic Speech Transfer Combination Tray (144mm Deep)



SW4

Internal and Covered External Application 890mm W x 1250mm H x 640mm D EN1522/3 FB4 Certified Frame Stainless Steel Base EN1522/3 BR4NS/SG1 Bullet Resistant Glass D

Electronic Speech Transfer

EN1522/3 FB4 Ballistic Tray

	Original Drawing	1		
١E	DESCRIPTION	REV.	DATE	А
	REVISIONS			
			SHEET 1 OF 1	