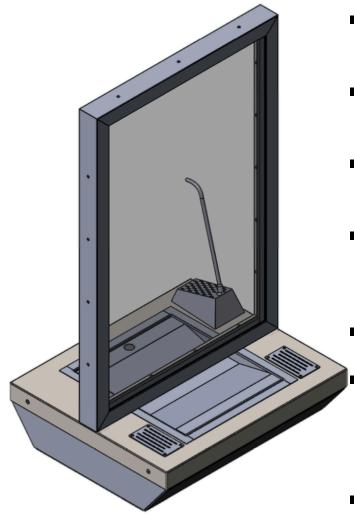
## **Transaction Window**

# Model SW3



#### **Safety & Features**

- Secure Transaction Window c/w Combination Tray
- Mild Steel Frame. Polyester powder coated standard RAL
- Electronic Speech Transfer c/w hearing loop. Black or Stainless Steel available
- Amplifier supplied loose and does not affix to unit. Positioning required close to a power socket outlet.
- EN356 P6B Physical Attack Glazing
- Combination Tray suitable for handling documents up to A3. Loose cash on the upper section and larger items in the deep tray below
- Other styles of Interior and Exterior,
  Physical Attack and Bullet Resistant
  Transaction Windows are available
- Bespoke sizes and specifications made on request

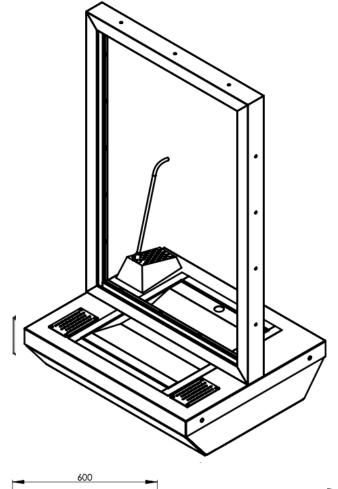
#### Tray Clearance

**Shallow** 320mm x 380mm x 24mm

**Deep** 300mm x 255mm x 100mm

# **Transaction Window**

## Model SW3



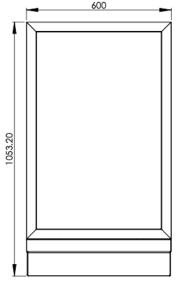
### **Application**

Model SW3 provides a safe environment for staff to effectively transact with customers

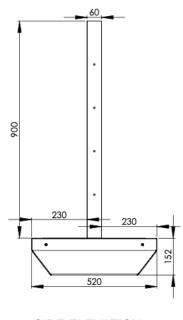
Typical applications are reception, cashiers, pharmacy windows, ticket offices,

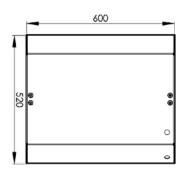
### Suggested Wall Aperture

895mm x 1260mm



**ELEVATION** 





SIDE ELEVATION

SIDE VIEW

